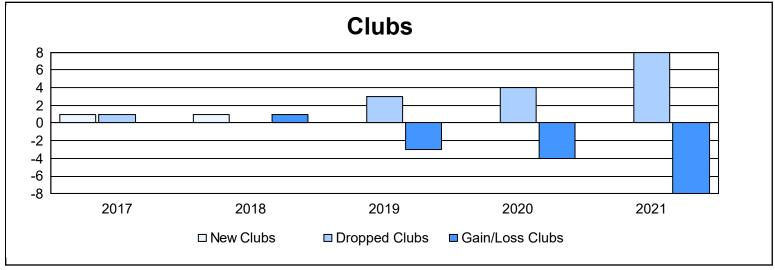
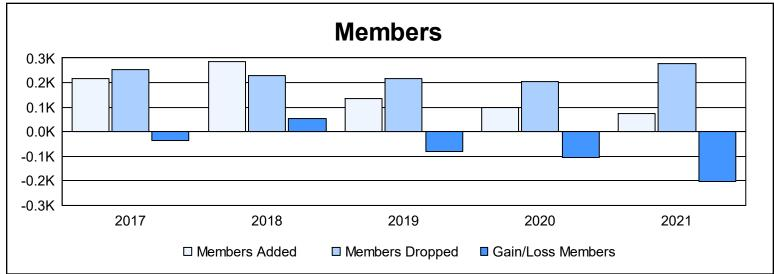
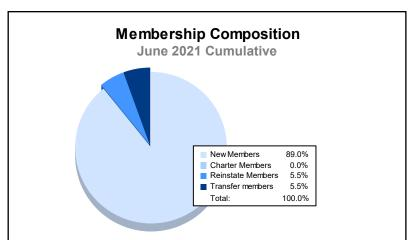
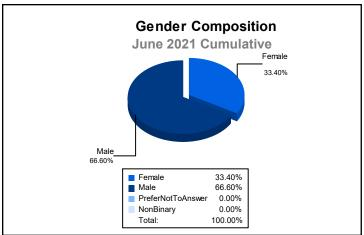
District 2 A1 As of June 2021 Cumulative

Year	New Clubs	Dropped Clubs	Gain/ Loss Clubs	New Members	Charter Members	Reinstate Members	Transfer Members	Total Member Added	Total Members Dropped	Gain/ Loss Members
2016-2017	1	1	0	185	26	1	6	218	254	-36
2017-2018	1	0	1	247	23	7	7	284	230	54
2018-2019	0	3	-3	117	1	8	9	135	215	-80
2019-2020	0	4	-4	93	0	2	3	98	204	-106
2020-2021	0	8	-8	65	0	4	4	73	276	-203
Average	0	3	-3	141	10	4	6	162	236	-74









MBR0065 Page 2 of 2 5/10/2022 2:53:55AM